

STRAIGHTEDGE ® 3.0

WASHINGTON State



Knowledge Drives Decisions

Electronic Internal Controls... Adding to Your Bottom Line

StraightEdge 3.0 is an integrated software package that brings convenient, automated management of WGC internal controls and other additional reporting activities to each computer desktop. Leading Edge Software understands that not all businesses operate the same way... so why should the software that drives your decisions? Providing a highly configurable solution allows us to help card rooms and casinos take ownership of not only the software, but the valuable data that is currently accumulated on a daily basis.

Leading Edge Software has worked in conjunction with the WGC to ensure that our product not only meets the minimum internal controls set in place, but exceeds those standards. This effort was designed to benefit the many end users of StraightEdge 3.0 as well as the gambling commission field agents.

Why Electronic Internal Controls?

• All WGC and customized reports are computer generated as needed, eliminating the need to buy and store preprinted and blank reports.

Flexible software to fit your needs.

No matter what size your casino or card room is, how many you have, where they're located or how they're organized, STRAIGHTEDGE 3.0 provides you with flexible distribution options. STRAIGHTEDGE 3.0 can be deployed on a single machine for small to mid-sized card rooms and casinos, yet it's scalability and performance meet the demands of global, distributed enterprises spanning multiple organizations and sites. Best of all, as the pioneering providers of this technology, we will work with your company to ensure our solution fits your needs.

- Standard and consistent reporting so illegible reports are no longer an issue.
- Report calculations are done automatically eliminating mathematical errors.
- Virtually eliminates duplicate entry as the same data can be calculated and printed on multiple reports.
- Employee gaming license expiration management at a glance.
- Client Profiles and Tracking
- Reports can be emailed to company executives as needed.
- All reporting data is stored in the StraightEdge 3.0 database and can be recalled on-screen at a moments notice from any PC running the StraightEdge 3.0 application.
- Reports can be tailored and customized to fit your company's needs.

A Solution You Can Trust

Building a Foundation

What once was a request for custom programming by a local casino has turned into a complete product that not only takes responsibility for managing WGC internal controls, but gives casinos and card rooms the capability to analyze the data that matters to them most. StraightEdge 3.0 can accommodate any future regulatory compliance changes by the WGC, as well as any custom programming requests.

Implementing StraightEdge 3.0 is not solely the client's responsibility. It is a combined effort with Leading Edge Software...unlike many software packages that you buy and then hope you can install without calling technical support. This is a commitment from our team to streamline your current processes and provide you with personal customer service.

Flexible, Secure and Scalable

StraightEdge 3.0 was built with a modular framework, allowing us to deliver this solution to small and mid-size card rooms/casino's alike. The key is to tailor StraightEdge 3.0 applications and reports so that the software works for you, not the other way around. Leading Edge Software is dedicated to developing solutions that are truly an asset to your business and ultimately add to your bottom line.



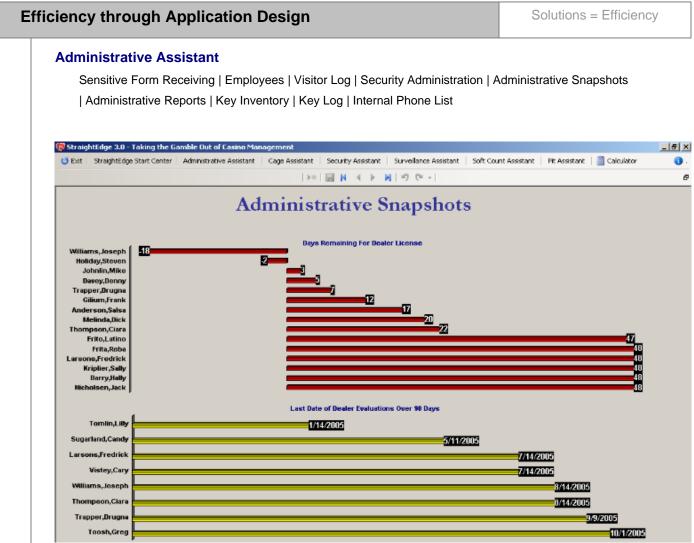
Is Your Critical Information Secure?

We have taken particular attention to keeping your data secure and employ our own built-in security package. Creating users and managing accounts has never been easier than with our security management tools. Along with the ability to add and/or change the module permissions, there is a utility to quickly reset a user's password. We understand that user administration needs to be simple and straightforward, and that's what StraightEdge 3.0 achieves.

Scalability, What Does it Mean?

Scalability can be measured in three different dimensions:

- Load scalability A distributed system should make it easy for us to expand and contract its resource pool to accommodate heavier or lighter loads.
- Geographic scalability A geographically scalable system is one that maintains its usefulness and usability, regardless of how far apart its users or resources are.
- Administrative scalability No matter how many different organizations need to share a single distributed system, it should still be easy to use and manage.



Administrative Snapshots

Security Assistant

Incident Report | Customer Comp | Security Access | Safe Access Log | Vault Access Log | Chip Destruction Card Destruction | Security Snapshots | Security Reports | Key Log | Internal Phone List

Security reports have been taken to a new level with the ability to print a "Notice of Trespass" for the victim, suspect, or both - complete with digital photograph that is stored for easy retrieval.

Surveillance Assistant

Client Profiles | Cage Access Log | Title 31 Tracking | Incident Reports | Fill / Credit Tracking | Soft / Hard Counts | Dealer Evaluation | Notification of Error | Table Utilization | Surveillance Access Log | Surveillance Logs | Surveillance Snapshots | Surveillance Reports | Key Log | Internal Phone List

You now have the power to graphically see dealers that have lapses between evaluations.

Realizing True Savings

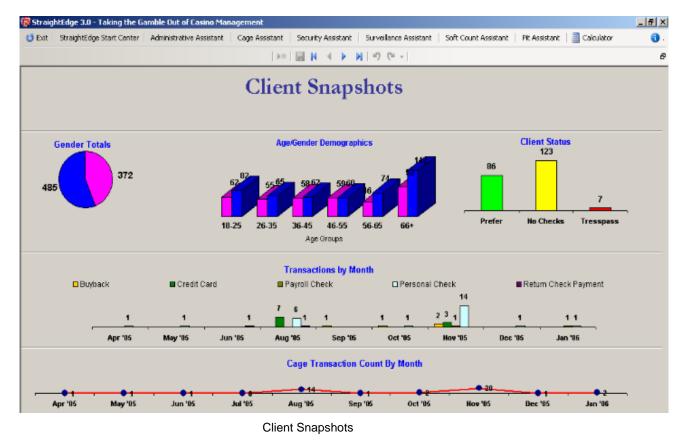
Soft Count Assistant

Primary Table Data | Soft Count | Soft Count Access Log | Table Snapshots | Table Reports | Key Log Internal Phone List

Enter the quantity for the denomination and all the bundle and strap calculations are done for you. In addition, the drop totals are transferred to the soft count drop report, soft count verification report, <u>AND</u> the Master Games Report.

Cage Assistant

Client Profiles | Fill & Credit Slips | Cage Count Imprest Basis | Cashier Window Counts | Cage Paid In / Paid Out | Cage Access Log | Safe Inventory | Vault Inventory | Strap Variance | Title 31 Tracking | Client Snapshots | Cage Reports | Key Log | Internal Phone List



Pit Assistant

Shift Log | Client Overviews | Employee Phone Listing | Key Log | Internal Phone List

Quickly access the pit shift log, review client status, and recall employee contact information with just a click.

Managing Reports Matters, Profit From Your Data

Why Report Management is Important

All companies are dependent on critical reports – reports that have a direct and significant impact on casino performance. Precisely *what* those reports are varies by company and by industry, but caring for them is critical. Traditionally, organizations have no reporting solution designed to meet the specific needs of the Gambling Commission or casino executives; now, Leading Edge Software makes it possible for a single solution suite, StraightEdge 3.0, to manage all of your reporting needs.

The Report Lifecycle

The report lifecycle consists of 3 phases:

Develop/Maintain – Develop/Maintain is the most complex phase of the report lifecycle. This phase includes report modifications, report creation, and report storage. StraightEdge 3.0 is unsurpassed in the capabilities it provides to facilitate this phase of the report lifecycle. Its report storage, and report modifications capabilities enable you to implement consistent reporting practices throughout your organization, allowing you to extract the maximum value from your reports and achieve significant savings.



Track – Tracking reports means knowing exactly the type of report it is, and where it is located. You can't maintain reports if you can't find them.
StraightEdge 3.0 makes this information easily accessible, enabling you to share or distribute reports, manage clients, including the ability to analyze and compare table histories.

Retire – The final phase of the report lifecycle involves report disposal. Even at this point, good report management matters. StraightEdge 3.0 can help your organization remain WGC compliant. Lost or destroyed hard copy reports can be reproduced, as the primary data resides in the StraightEdge 3.0 database and is never deleted.

Strategic Report Management throughout the Entire Lifecycle

Proactive reports management begins before report creation. Acquiring, tracking, operating, maintaining and retiring reports is serious business. The cost of organization and storage for reports and forms represents a significant percentage of operating costs. The potential savings from proper management of reports is equally significant, as these savings go directly to an organization's bottom line. Effective lifecycle management demands access to accurate, up-to-date information in order to assess the total cost of ownership.


Achieving Success

0

GC2-281 (Rev. 500)

Fill and Credit Tracking

Our years of experience in consulting with clients have proven to us that "before and after" photographs are an important tool in allowing clients to gain a greater understanding of their reporting options. A few screenshots are included here so that you too, may better visualize potential results from a variety of different reports.



811900 Ø

1.42

Table 9					
Fills	Credits				
3/7	575				
_					
_					
21-900					

TABLE #	DATE	TRANSACTION TYPE	REQUEST #	FILL/CR #	TOTAL
1	6/3/2004	FILL	42358	36458	\$1,017.00
1	6/3/2004	CREDIT	42361	36457	\$6.00
TABLE #	DATE	TRANSACTION TYPE	REQUEST #	FILL/CR #	TOTAL
2	6/2/2004	FILL	42349	36449	\$457.00
2	6/2/2004	CREDIT	42350	35448	\$40.00
TABLE #	DATE	TRANSACTION TYPE	REQUEST #	FILLICR #	TOTAL
3	6/2/2004	FILL	42345	36445	\$2,064.00
3	6/2/2004	FILL	42346	36446	\$2.00
TABLE #	DATE	TRANSACTION TYPE	REQUEST #	FILL/CR #	TOTAL
4	6/2/2004	FILL	42353	36451	\$1.00
4	6/2/2004	FILL	42351	36450	\$2,998.00
TABLE #	DATE	TRANSACTION TYPE	REQUEST #	FILLICR #	TOTAL
5	6/2/2004	FILL	42348	36447	\$554.00
TABLE #	DATE	TRANSACTION TYPE	REQUEST #	FILL/CR #	TOTAL
8	6/2/2004	FILL	42344	35444	\$941.00
TABLE #	DATE	TRANSACTION TYPE	REQUEST #	FILL/CR #	TOTAL
9	6/3/2004	FILL	42355	36464	\$979.00
TABLE #	DATE	TRANSACTION TYPE	REQUEST #	FILL/CR #	TOTAL
10	6/3/2004	FILL	42359	36460	\$4,135.00
TABLE #	DATE	TRANSACTION TYPE	REQUEST #	FILL/CR #	TOTAL
11	6/3/2004	FILL	42360	36459	\$1,424.00
TABLE #	DATE	TRANSACTION TYPE	REQUEST #	FILL/CR #	TOTAL
12	6/3/2004	FILL	42356	36455	\$809.00
12	6/3/2004	CREDIT	42357	36490	\$20.00
12	6/2/2004	FILL	42354	36453	\$800.00

FILL AND CREDIT TRACKING

6/3/2004 5:07:39 AM

For Use By	Accounting Oal	7]		Opener:	C.C.
Ending Bank Pr Due Back Paid Total Opming (la l	\$ \$			Shift Charge: Closure:	
-	-	-		-		
Carrency: \$100.00 \$ 50.00 \$ 20.00 \$ 10.00 \$ 5.00 \$ 1.00 \$ 1.00 Subtotal	Bendled \$00000 \$00000 \$00000 \$0000 \$0000 \$0000 \$0000 \$0000 \$0000 \$0000 \$0000 \$0000 \$0000 \$0000 \$0000 \$0000 \$000 \$00000 \$0000 \$0000 \$00000 \$0000 \$0000 \$0000 \$0000 \$0000	Loss 5000000	Tetal \$10000 \$10000 \$270 \$270 \$270 \$300 \$3000 \$3	Reductions to Day Fills Swing Fills Retarned Chee Misc. Paid Out Other Total Reductio	ka 5	
Coins: \$1.00 \$0.50 \$0.25 \$0.10 \$0.05 \$0.01 Sobotal	Relled 5 5 5 5 5 5 5 5 5 5 5	Loose 5 <u>10.</u> 5 <u>2</u> 25 5 <u>2</u> 55 5 <u>5</u> 5 5 <u>5</u> 5		Increases to the Transfer from Duy Gredits Swing Credits Non Card Inco Misc. Paid In's Other Total Increases	м · <u>s</u>	
TOTAL CASH	(1)	s	\$31597.25	5		
Chips \$500.00 \$100.00 \$25.00 \$ 5.00 \$ 1.00 \$ 5.0 TOTAL CHIPS	Rackel 5	Loose 5 900 5 9000 5 9000 5 900 5 900 5 900 5 900 5 900 5 900 5 900 5 900 5 900 5 90	Tetal 5155400 54560000000000	Dur Back Cale Imperst Amoun (minus) Ending Bank (1 (equals) Due Back to Ca	1 S <u>17CX</u> 22 +2+3+4) S <u>EFF</u> 32	62
Checks: Persona Traveler COM Other TOTAL CHECO Miscellancous foreign Currency Window Banks	97 97 97 97 97 97 97 97 97 97 97 97 97 9	<u>160487</u>	\$ <u>854</u> ,97	Reconciliation of Total Bank (1+2: Plus Reductions) Minus Increanes) Equals Cage Inve Imprest Amount Difference (Oven	+3+4) 5 (5) + 5 (6) - 5 mory - 5 + or - 5	
/ault Safe Shor OTAL MISCEJ OTAL BANK		THE	5 <u>7746</u> 10." 514697. ⁶³	Day Date Shift Out Cashier In Cashier Verifier	Eritary Day	57

1	o Han b			Oat	7	-				117		
1	or Use b							Op	ener:			
L	Endi	ng Bani						Shift Ch	ange:			
			e Back					Ca	sure			
	Tet	al Oper	ning Ca	ge Ek	ink 1	_						
Cur	urrency: Bundled			-	Loose		Total	Reductio	ins to the	Cage		
5	00.00	\$10.0	00.00		\$0.00		\$10,000.00	Day Fills		\$0.00		
5	50.00	\$10,0	00.00		\$0.00		\$10,000.00	Swing Fil		\$0.00		
\$	20.00	\$10,5	00.00		\$120.00		\$10,620.00	Returned		\$0.00		
5	10.00	\$2	150.00		\$20.00		\$270.00	Misc. Pai	d Outs	\$0.00		
\$	5.00	\$5	00.00		\$5.00		\$505.00	Other		\$0.00		
\$	1.00	5	00.08		\$10.00		\$90.00	Total Reduc	tions (5)	\$0.00		
Su	btotal						\$31,485.00	Increase	s to the C.	100		
Coins: Rolled					Loose		Total			10000		
5	1.00		\$0.00		\$10.00		\$10.00	Transfe		\$0.00		
\$	0.50		\$0.00		\$0.00		\$0.00	Day Cre		\$0.00		
5	0.25	5	130.00		\$2.25		\$32.25	Swing C		\$0.00		
\$	0.10		\$0.00		\$0.00		\$0.00		rd Income	\$0.00		
\$	0.05		\$0.00		\$0.00		\$0.00	Misc, Pa	aid Ins	\$0.00		
\$	0.01		\$0.00		\$0.00		\$0.00	Other		\$0.00		
Su	btotal						\$42.25	Total Incr	reases (6)	\$0.00		
TC	TAL CA	SH:				(1)	\$31,527.25	E				
Chips: Racked					Loose		Total	Due Back		Contraction of the		
\$ 500.00 \$0.0 \$ 100.00 \$10,000.0		\$0.00				00	\$0.00	Imprest An	Inuon	\$170,000.00		
				\$5,900.00		\$15,900.00	Ending Ba	\$149.936.62				
				\$1,625.00		\$16 625 00	Due Back		(\$20.063.38			
ŝ	5.00		00.00		\$310.00		\$5,810.00	and barn	in onge	1440,044.40		
	1.00		00.00		\$13.00		\$713.00	Reconcilla	ation of Ba	ink		
	utilated				\$0.00		\$0.00	Total Bank	(1+2+3+4)	\$149,936.62		
					40.00	(2)	\$39,114.50	Plus Redu	ctions (5)	\$0.0		
		TAL CHIPS: ECKS:Personal Qty 13		CKS:Personal Qty 13 \$1,604.87				(*)		Minus Incr		\$0.00
2						\$1,604.87	Equals Car	pe Inventor	y\$149.936.62			
		COM	Qty.	0	\$0.00		\$0.00	Imprest An		\$170.000.00		
		Other	Qty	0	\$250.00		\$0.00	Difference	(OwnShot)	(\$20.063.38		
1				0	\$230.00	(3)	\$1,854,87	0	Friday			
	DTAL C					(4)	\$1,029,01	1000				
	SCELL						1.00.000	Date	6/4/2004	8:17:07 AM		
	Foreign		Ϋ́				\$0.00	Shift				
	Nindow	Danks					\$0.00					
	/ault						\$77,440.00	Out Cashier				
	Safe						\$0.00	In Cashier				
	Other					100	\$0.00	Verifier				
	OTAL N		LANE	DUS		(4)	\$77.440.00	venter				
	OTAL B				(1+2)	-3+4)	\$149,936,62					
	201 (Rev. 8-											

The Benefits Are Crystal Clear

	DATE:	June		CREDIT	IIFT: <u><i>lilea</i></u> C		E	F	G	Н
GAME	A OPENER	FILL SERIES	B FILLS	SERIES	CREDITS	CLOSER	TOTAL -A-B+C+D	DROP	WIN/LOSS E+F	W/L % G/F
UAME	Minus	Numbers	Minus	Numbers	Plus	Plus				
1: MOBS	871000	attached	101700	affectual	600	87100	N	4894.00	3 883.00	79 %
2. LIR	1024000	1	45700	/	4000	1024000	(41700)	1594,00	11 77.00	73 %
3. 585	7030		201deco		0-	703000	(20(20)	3598.00	15 32.00	42%
4. 3cBker	874000		299900		6	874000	(299900)	3008.00	9,00	0%
5. MOBJ	703000	- \	55400		0	70300	(55400)	179600	1242.00	699
6. MD35	871000		0		-0-	8710-	Ð		-	-
T. MOBS	871000		0		0	87100	0	-	-	-
8.M065	87/000		94100		Ø	87100	(94/00)	420.00	(521.00)	(124
9. 73	874000		97900		0	87400	(97900)	1689.00	710.00	429
10. FPG-	874000		413500	1	0	874000	(413500)	2778.	(1357.°)	(48%
11.535	871000		142400	1 1	0	871000	(142400)	3745.	2321.00	61%
12.FP6	874000		160900		2000	87400	(158900)	3956	2367.00	59%
13	70300		0		Ð	70300	6	-	-	-
14. MO35	703000		Ø		Ð	703000		-		-
15. BJ	70300	1	0		e	7030	6	-	-	4
TOTALS	1239000		1618/00		6600	123900	(1611500)	27478	° 11363.00	,41%

MASTER GAMES REPORT

GAME		A OPENER	FILL SERIES	B FILLS	CREDIT SERIES	C CREDITS	D CLOSER	E TOTAL	F DROP	G WIN / LOSS	H W/L %
		Minus	Numbers	Minus	Numbers	Plus	Plus	-A-B+C+D		E + F	G/F
1	MD BLACKJACK	\$8,710.00	SEE ATTACHED	\$1,017.00	SEE	\$6.00	\$8,710.00	(\$1,011.00)	\$4,894.00	\$3,883.00	79.34%
2	LET IT RIDE	\$10,240.00	SEE ATTACHED	\$457.00	SEE ATTACHED	\$40.00	\$10,240.00	(\$417.00)	\$1,594.00	\$1,177.00	73.84%
3	SPANISH BLACK JACK	\$7,030.00	SEE ATTACHED	\$2,066.00	SEE ATTACHED	\$0.00	\$7,030.00	(\$2,066.00)	\$3,598.00	\$1,532.00	42.58%
4	3 CARD POKER	\$8,740.00	SEE ATTACHED	\$2,999.00	SEE ATTACHED	\$0.00	\$8,740.00	(\$2,999.00)	\$3,008.00	\$9.00	0.30%
5	MD BLACKJACK	\$7,030.00	SEE	\$554.00	SEE	\$0.00	\$7,030.00	(\$554.00)	\$1,796.00	\$1,242.00	69.15%
6	MD BLACKJACK	\$8,710.00	SEE	\$0.00	SEE	\$0.00	\$8,710.00	\$0.00	\$0.00	\$0.00	0.00%
7	MD BLACKJACK	\$8,710.00	SEE ATTACHED	\$0.00	SEE	\$0.00	\$8,710.00	\$0.00	\$0.00	\$0.00	0.00%
8	MD BLACKJACK	\$8,710.00	SEE ATTACHED	\$941.00	SEE ATTACHED	\$0.00	\$8,710.00	(\$941.00)	\$420.00	(\$521.00)	-124.05%
9	TEXAS SHOOTOUT	\$8,740.00	SEE ATTACHED	\$979.00	SEE ATTACHED	\$0.00	\$8,740.00	(\$979.00)	\$1,689.00	\$710.00	42.04%
10	PAI GOW	\$8,740.00	SEE	\$4,135.00	SEE ATTACHED	\$0.00	\$8,740.00	(\$4,135.00)	\$2,778.00	(\$1,357.00)	-48.85%
11	SPANISH BLACKJACK	\$8,710.00	SEE ATTACHED	\$1,424.00	SEE ATTACHED	\$0.00	\$8,710.00	(\$1,424.00)	\$3,745.00	\$2,321.00	61.98%
12	PAI GOW	\$8,740.00	SEE	\$1,609.00	SEE ATTACHED	\$20.00	\$8,740.00	(\$1,589.00)	\$3,956.00	\$2,367.00	59.83%
13	BLACKJACK	\$7,030.00	SEE ATTACHED	\$0.00	SEE ATTACHED	\$0.00	\$7,030.00	\$0.00	\$0.00	\$0.00	0.00%
14	MD BLACKJACK	\$7,030.00	SEE	\$0.00	SEE	\$0.00	\$7,030.00	\$0.00	\$0.00	\$0.00	0.00%
15	BLACKJACK	\$7,030.00	SEE ATTACHED	\$0.00	SEE ATTACHED	\$0.00	\$7,030.00	\$0.00	\$0.00	\$0.00	0.00%
-	TOTALS	\$123,900.00		\$16,181.00		\$66.00	\$123,900.00	(\$16,115.00)	\$27,478.00	\$11,363.00	41.35%

Leading Edge...The Pioneering Solution Provider



About Leading Edge Software

Leading Edge Software is a leading provider of business solutions. The Company's report management solutions allow businesses to manage the complete lifecycle of reports from creation, through distribution, tracking, and eventually disposal.

What Gives Us the Leading Edge?

- Business analysis
- > Process development, design and documentation
- Database design
- Data conversion & migration
- Application design & deployment
- > Training and educational development
- Premium support and a strong client base

Using Leading Edge Software solutions, businesses improve customer service and labor efficiency. The Company markets its products through a direct sales staff and the Leading Edge Software sales office is based in Spokane, Washington. Additional information on Leading Edge Software can be found at www.ledgesoft.com.



Leading Edge Software 12128 N. Division # 153 Spokane, WA 99218 Phone 1.509.280.0842 Fax 1.509.465.8882 To schedule a demo or For more information contact: Christina DeAugustino Director of Sales & Marketing Cell 1.509.995.4965 Fax 1.509.465.8882